





FP40 ULTRA 4X4 MIMO ANTENNAS INTELLIGENT TRANSPORTATION

Datasheet & Kit Configurator Guide





FP40 ULTRA 4X4 MIMO VEHICULAR ANTENNAS

FP40 ultra antennas provide an all-in-one solution for LTE/5G, Wi-Fi, GNSS and Bluetooth in high bandwidth mobile connectivity applications.

The product family includes multi-port solutions up to 14-ports, along with a range of connector options to suit all major vehicular gateways and routers.

FEATURES AND BENEFITS

- Configurations available up to 14-ports incorporating next-generation technology
- 4G, 5G, CBRS, Wi-Fi, Bluetooth, GNSS coverage from a single antenna
- Designed for applications demanding the highest data rates and lowest latency
- Future-proofed against future 4G and 5G frequency rollouts up to 7125 MHz
- Compatible with all gateways & routers from major manufacturers
- Customizable connector, cable length and port configurations
- R118 compliant cables
- Stylish and aesthetical design

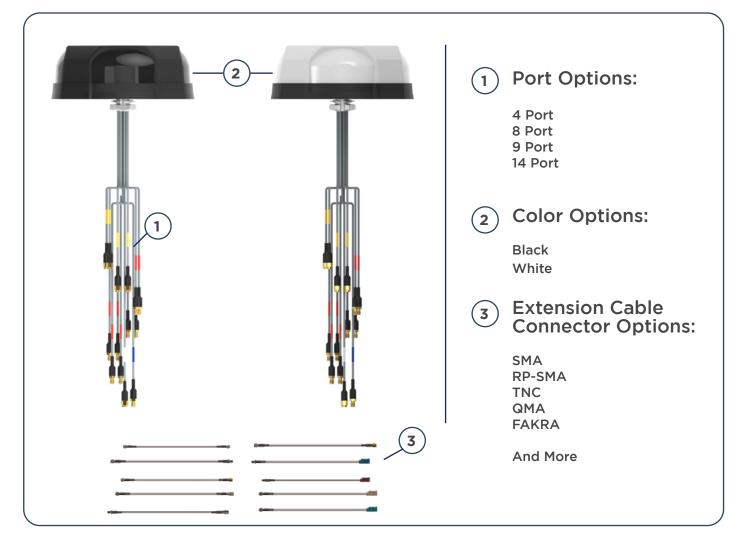
KEY DIFFERENTIATORS

- Low profile design, 66.5mm height, for improved vehicle clearance
- L1 and L5 GNSS for improved positioning accuracy and response times
- Out of band rejection filters maintain consistent performance
- High data throughput is enabled by technologies such as carrier aggregation
- Coverage of all 4G and 5G bands (617-7125 MHz), CBRS, Wi-Fi, Bluetooth and GNSS
- Superior gain patterns, low gain ripple, high gain at horizon and efficiency over 70%
- 1X GNSS


TABLE OF CONTENTS

- FP40 ultra kit overview
- FP40 ultra kit configurations
- FP40 ultra specifications
- FP40 ultra radiation patterns
- FP40 ultra packaging & drawings
- FP40 ultra example applications

FP40 ULTRA 4X4 MIMO: ANTENNA OVERVIEW



EXAMPLES OF CONNECTOR TERMINATIONS ON EXTENSION CABLES



FP40 ULTRA 4X4 MIMO: KIT CONFIGURATIONS

The table below shows common examples of the **FP40 ultra** kit configurations and the part numbers used to order these kits. Other options are available on request.

All kits are supplied with 5 meter (16 ft.) extension cables attached as standard. If you require different extension cable lengths or connector configurations please contact us to discuss your options.

FP40	D ultra Kit	Port Configuration	Frequency (MHz)	Extension Cable Connector
4 Port - Kit F	Part No L00043	4-07		
+	SMA Male x 4	4G/5G Port x 4	617-960; 1427-1511; 1690-2700; 3300-7125	SMA Male x 4
8 Port Optio	n 1 - Kit Part No	L000434-04		
	SMA Male x 4	4G/5G Port x 4	617-960; 1427-1511; 1690-2700; 3300-7125	SMA Male x 4
+	RP-SMA Male x 2	WLAN Port x 2	2400-2500; 4900-7125	RP-SMA Male x 2
	SMA Male x 1	GNSS Port x 1	1427-1511 (L1 & L5)	SMA Male x 1
1	SMA Male x 1	Bluetooth x 1	2400-2500	SMA Male x 1
8 Port Optio	n 2 - Kit Part No.	- L000434-05		
	FAKRA D x 4	4G/5G Port x 4	617-960; 1427-1511; 1690-2700; 3300-7125	FAKRA D x 4
+	FAKRA I x 2	WLAN Port x 2	2400-2500; 4900-7125	FAKRA I x 2
	FAKRA C x 1	GNSS Port x 1	1427-1511 (L1 & L5)	FAKRA C x 1
1	FAKRA Z x 1	Bluetooth x 1	2400-2500	FAKRA Z x 1
8 Port Optio	n 3 - Kit Part No.	- L000434-06		
	SMA Male x 4	4G/5G Port x 4	617-960; 1427-1511; 1690-2700; 3300-7125	SMA Male x 4
+ 🌱	RP-SMA Male x 2	WLAN Port x 2	2400-2500; 4900-7125	RP-SMA Male x 2
	SMA Male x 1	GNSS Port x 1	1427-1511 (L1 & L5)	SMA Male x 1
1	SMA Male x 1	Bluetooth x 1	2400-2500	SMA Male x 1

	FP40 ult	ra Kit	Port Configuration	Frequency (MHz)	Extension Cable Connector
9 Port O	ption 1	- Kit Part No. ·	L000434-01		
	-	SMA Male x 4	4G/5G Port x 4	617-960; 1427-1511; 1690-2700; 3300-7125	SMA Male x 4
	+ -	RP-SMA Male x 4	WLAN Port x 4	2400-2500; 4900-7125	RP-SMA Male x 4
	-	SMA Male x 1	GNSS Port x 1	1427-1511 (L1 & L5)	SMA Male x 1
9 Port O	ption 2	- Kit Part No.	- L000434-02		
		FAKRA D x 4	4G/5G Port x 4	617-960; 1427-1511; 1690-2700; 3300-7125	Fakra D x 4
		FAKRA I x 4	WLAN Port x 4	2400-2500; 4900-7125	Fakra I x 4
9		FAKRA C x 1	GNSS Port x 1	1427-1511 (L1 & L5)	Fakra C x 1
9 Port O	ption 3	- Kit Part No.	- L000434-03		
		SMA Male x 4	4G/5G Port x 4	617-960; 1427-1511; 1690-2700; 3300-7125	SMA Male x 4
	+ -	RP-SMA Male x 4	WLAN Port x 4	2400-2500; 4900-7125	RP-SMA Male x 4
		SMA Male x 1	GNSS Port x 1	1427-1511 (L1 & L5)	SMA Male x 1
14 Port -	Kit Par	t No L0004	34-08		
	-	SMA Male x 4	4G/5G Port x 4	617-960; 1427-1511; 1690-2700; 3300-7125	SMA Male x 4
	+ -	RP-SMA x 8	WLAN Port x 8	2400-2500; 4900-7125	RP-SMA Male x 8
		SMA Male x 1	GNSS Port x 1	1427-1511 (L1 & L5)	SMA Male x 1
14	-	SMA Male x 1	Bluetooth x 1	2400-2500	SMA Male x 1

For ease of installation, high-port count antenna kits may not have all extension cables pre-attached.

FP40 ULTRA 4X4 MIMO: SPECIFICATIONS

The folowing specifications are representative of all models/port options in the **FP40 ultra** antenna family. Unless stated the data includes testing of the antenna only and does not include testing with a 5 meter (16 feet) extension cable. For more detailed information please contact us.



ELECTRICAL SPECIFICATION - 4G/5G/CBRS (CELLULAR), WI-FI & BLUETOOTH										
		4G/5G/CBRS (Cellular)					Wi-Fi			Bluetooth
Operating Frequency (MHz)	617- 960	1427- 1511	1690- 2700	3300- 4200	4400- 6000	6000- 7125	2400- 2500	4900- 6000	6000- 7125	2400-2500
Peak Gain - Max (dBi)*	4.0		8.0		9.0	7.0	7.5	8.5	9.5	6.0
Total Efficiency Average (%)*	42	41	61	61	54	49	50	51	53	54
Isolation - Cellular-to-Cellular/BT Elements (dB)**	13	21	20	26	34	38	N/A			22
lsolation - Wi-Fi-to-Wi-Fi Elements (dB)**	N/A 22 22 27					N/A				
Max Power @ Ambient 20°C (Watts)	10 1									
Nominal Impedance (Ohms)	50									
Polarization	Linear									
Azimuth Beamwidth		360°, Omnidirectional								

*Measured with 0.3m (1 ft) coax cable

**Measured with 0.3m (1 ft) pigtail + 5m (16ft) 0.195" diameter extension cable

Number of Ports		1				
E (111)		L1 Band		L5 Band		
Frequency (MHz)	1561	1575.42	1602	1176.45		
Patch/Passive Antenna Peak Gain (dBi)	-0.6	0.9	-0.5	-0.4		
LNA Gain (dBi)		28 ± 3				
Noise Figure (dB)	< 3					
Input Max Power (dBm)	+10					
Nominal Impedence (Ohms)	50					
		> 65				
		> 70				
Out of Band Rejection (dBc)		> 40				
		> 65				
	4900-5800 MHz					
DC Voltage (V)	2-5					
Current (mA)	12.5 Typ. (at DC 3.0V)					

***Measured on 0.6 x 0.6m (2 x 2ft) ground plane

EXTENSION CABLE ATTENUATION FIGURES - 5MM (0.195 INCH) CABLES											
Frequency Range (MHz)	698	960	1511	2500	2700	3300	4200	4400	4900	6000	7125
Cable Attenuation (dB/m)	< 0.3	< 0.4	< 0.5	< 0.7	< 0.7	< 0.8	< 0.9	< 1.0	< 1.1	< 1.2	< 1.3

MECHANICAL SPECIFICATION	
Installed Dimensions HxDia mm (in.)	66.5 x 187 (2.62 x 7.4)
Max Weight – g (oz.) - Not Including Extension Cables	479 (16.9) - 612 (21.59) - Dependent on Model
Number of Ports	4 to 14 Port Options Available
Mounting Type	Fixed Stud M20
Radome	Polycarbonate, UL94-VO
Baseplate Material	Aluminium

ENVIRONMENTAL SPECIFICATION						
Operating Temperature - °C (°F)	-40 to +85 (-40 to +185)					
Storage Temperature - °C (°F)	-40 to +85 (-40 to +185)					
Ingress Protection	IP67					
UV Rating	ASTM D4674					
Flammability Rating	Radome: UL94 V0 Cable: UN ECE R118					
Mechanical Shock Rating	IEC 60068-2-27, Secured Cross Country Vehicles					
Vibration Test Rating	MIL-STD-810G, Method 514.6, Category 4, Highway Truck Vibration					
Humidity Rating	MIL-STD-810G, 507.5, Procedure II, Aggravated Humidity @ 95%					
Material Substance Compliance	RoHS Compliant CE & UKCA Compliant - Antenna					

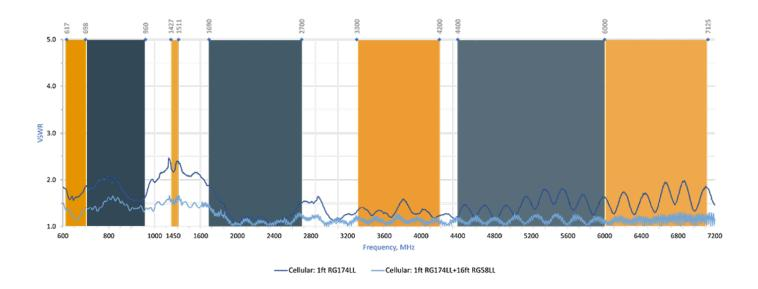
GLOBAL 4G, 5G, CBRS CELLULAR COVERAGE

The **FP40 ultra** antenna family provides truly global cellular coverage. The table below shows the frequencies and bands covered and the corresponding performance across those bands is shown in the charts below.

FREQUENCY	RF BANDS COVERED
617-698 MHz	71
698-960 MHz	5, 6, 8, 12, 13, 14, 17, 18, 19, 20, 26, 27, 28, 29, 44, 67, 68, 85 N5, N8, N12, N14, N18, N20, N28, N29, N81, N82, N83, N89, N91, N92, N93, N94
1427-1511 MHz	11, 21, 32, 45, 74 N50, N51, N74, N75, N76
1690-2700 MHz	1, 2, 3, 4, 7, 9, 10, 15, 16, 23, 25, 30, 33, 34, 35, 36, 37, 38, 39, 40, 41, 65, 66, 69, 70 N30, N34, N38, N39, N40, N41, N65, N66, N70, N80, N84, N86, N90, N95
3300-4200 MHz	22, 42, 43, 48 N48, N77, N78
4400-6000 MHz	N79
6000-7125 MHz*	46, 47 N96, N102, N104

4G, 5G, CBRS CELLULAR PERFORMANCE

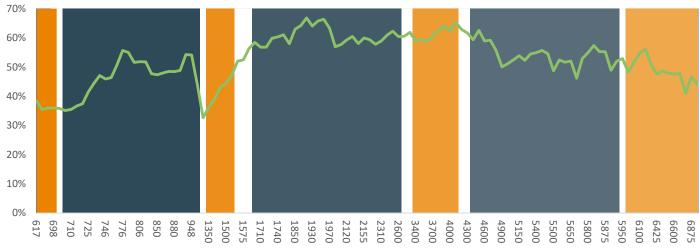
TYPICAL VSWR



4G, 5G, CBRS CELLULAR PERFORMANCE

GAIN MAX (DBI)





AVERAGE EFFICIENCY

Average Efficiency

WI-FI AND BLUETOOTH PERFORMANCE

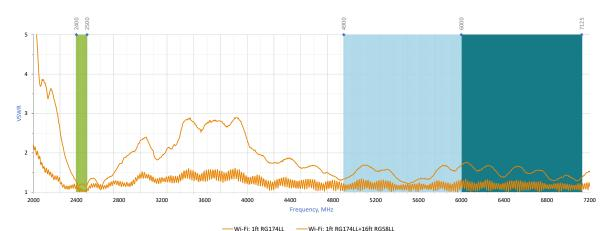
Кеу

2400-2500 MHz

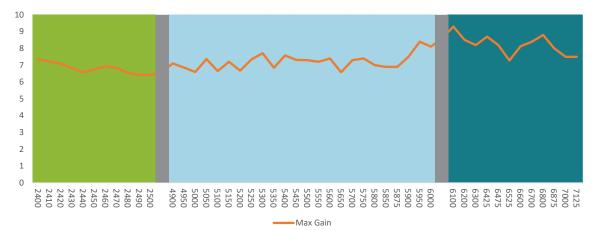
4900-6000 MHz

6000-7125 MHz

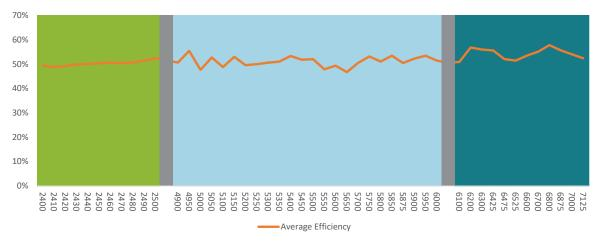
TYPICAL VSWR - WI-FI



GAIN MAX (DBI) - WI-FI



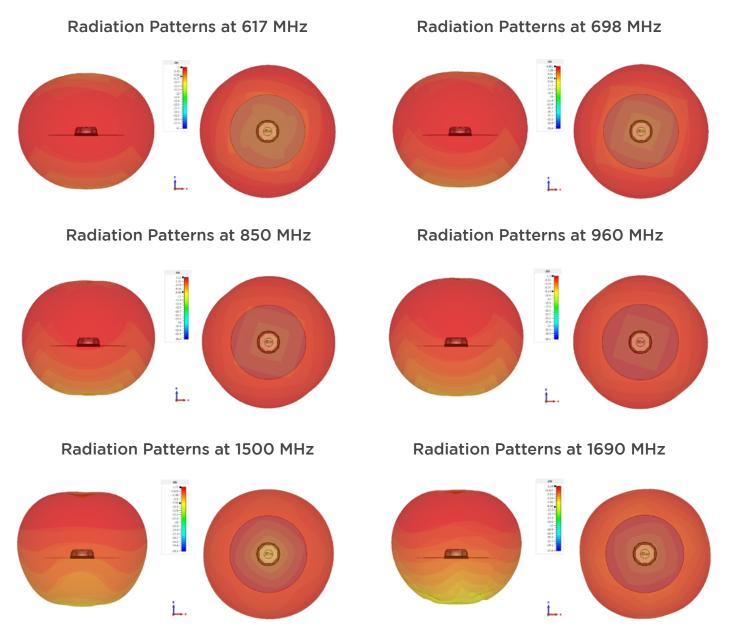
AVERAGE EFFICIENCY - WI-FI

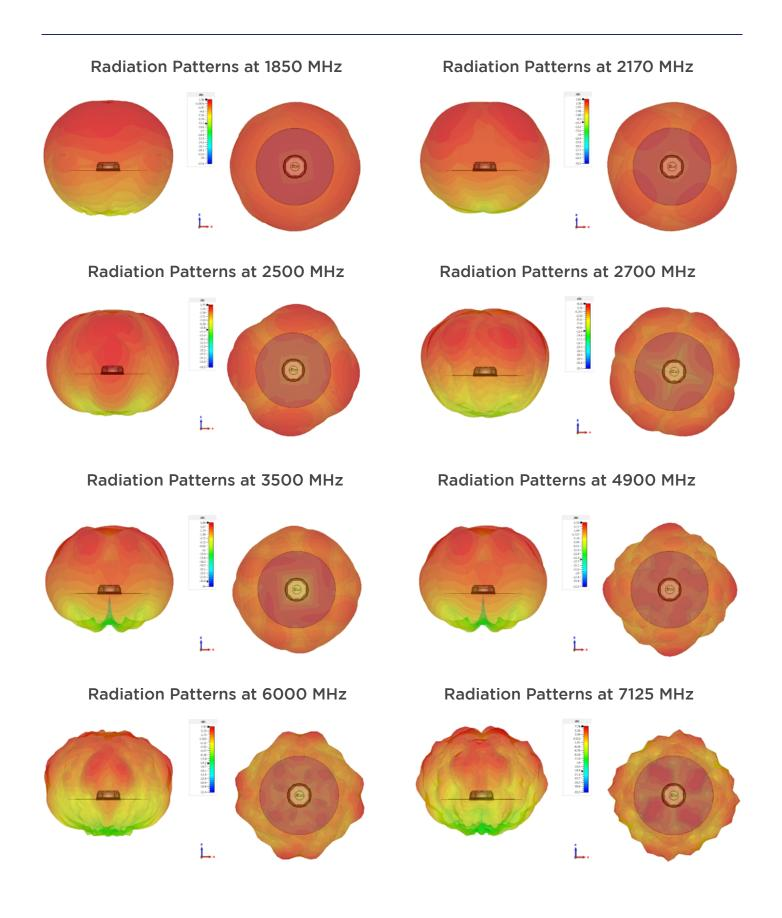


FP40 ULTRA 4X4 MIMO: RADIATION PATTERNS

The patterns below are representative of the typical performance of all **FP40 ultra** 4x4 MIMO antenna models. Patterns are recorded without the extension cable added and are four element (cellular) or up to eight element (Wi-Fi) simulated composite data. Please contact us for full test data. These antennas will perform on and off a ground plane. Performance may vary slightly when no ground plane is used in conjunction with these antennas. If you require test data for both scenarios please get in touch.

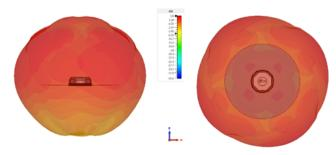
4G/5G/CBRS (CELLULAR)



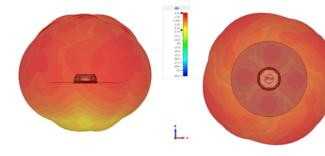


WI-FI & BLUETOOTH

Radiation Patterns at 2400 MHz

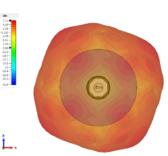


Radiation Patterns at 2500 MHz




Radiation Patterns at 5500 MHz



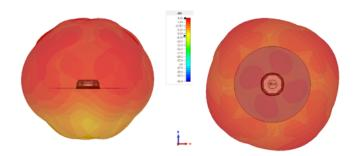


Radiation Patterns at 7125 MHz

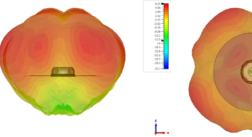


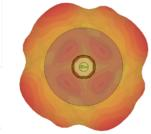


Radiation Patterns at 2450 MHz



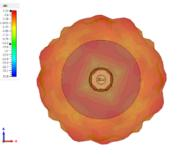
Radiation Patterns at 4900 MHz





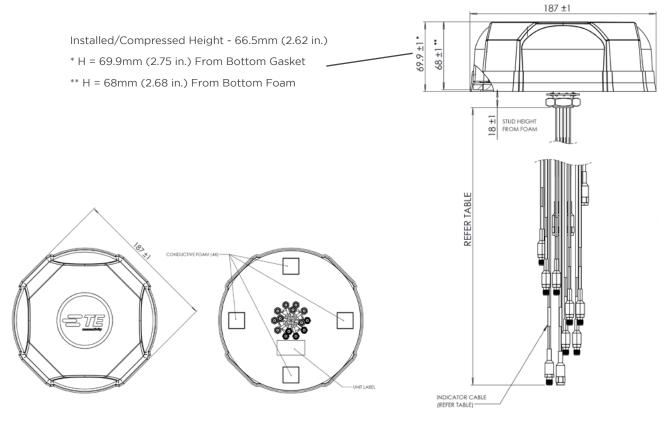
Radiation Patterns at 6000 MHz





FP40 ULTRA 4X4 MIMO: DRAWINGS

MECHANICAL DRAWINGS



PACKAGING

FP40 ultra antennas will be shipped with the appropriate extension cable, in the kit configurations on pages 4-5 of this document. Extension cables will be pre-fitted to the antenna pigtail to reduce installation time. Shipping weights for each kit part number are shown below and quantities and dimensions on the following page.

Kit Part Number	Description	Estimated Master Carton Weight Kg (lbs)	Air Shipment Estimated Pallet Weight Kg (lbs)	Ocean Shipment Estimated Pallet Weight Kg (lbs)
L000434-01	9 Port: 4 x Cellular, 4 x Wi-Fi, 1 x GNSS	2.75 (6.06)	149.5 (329.59)	204.5 (450.85)
L000434-02	9 Port: 4 x Cellular, 4 x Wi-Fi, 1 x GNSS	2.75 (6.06)	149.5 (329.59)	204.5 (450.85)
L000434-03	9 Port: 4 x Cellular, 4 x Wi-Fi, 1 x GNSS	2.75 (6.06)	149.5 (329.59)	204.5 (450.85)
L000434-04	8 Port: 4 x Cellular, 2 x Wi-Fi, 1 x Bluetooth, 1 x GNSS	2.55 (5.62)	139.5 (307.55)	190.5 (419.98)
L000434-05	8 Port: 4 x Cellular, 2 x Wi-Fi, 1 x Bluetooth, 1 x GNSS	2.55 (5.62)	139.5 (307.55)	190.5 (419.98)
L000434-06	8 Port: 4 x Cellular, 2 x Wi-Fi, 1 x Bluetooth, 1 x GNSS	2.55 (5.62)	139.5 (307.55)	190.5 (419.98)
L000434-07	4 Port: 4 x Cellular	3.40 (7.50)	114 (251.32)	165 (363.76)
L000434-08	14 Port: 4 x Cellular, 8 x Wi-Fi, 1 x Bluetooth, 1 x GNSS	3.76 (8.29)	200 (440.93)	275.2 (606.71)

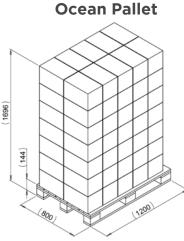
PACKAGING DIMENSIONS & QUANTITY

8-14 PORT KIT PACKAGING

Air Pallet

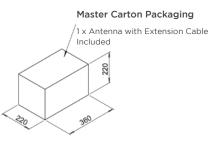
AIR SHIPMENT

- 1 ANTENNA PER MASTER CARTON
- 10 CARTONS PER LAYER
- 5 LAYERS PER PALLET
- TOTAL ANTENNAS PER PALLET = 50 PCS



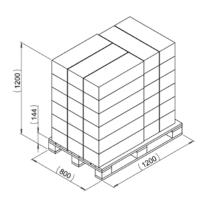
- OCEAN SHIPMENT
- 1 ANTENNA PER MASTER CARTON
- 10 CARTONS PER LAYER
- 7 LAYERS PER PALLET
- TOTAL ANTENNAS PER PALLET = 70 PCS

Master Carton



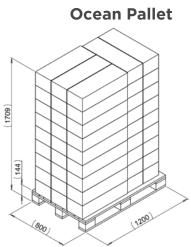
4 PORT KIT PACKAGING

Air Pallet



AIR SHIPMENT

- 3 ANTENNAS PER MASTER CARTON
- 5 CARTONS PER LAYER
- 6 LAYERS PER PALLET
- TOTAL ANTENNAS PER PALLET = 90 PCS

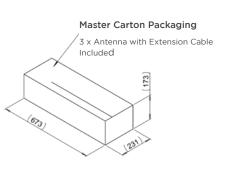


OCEAN SHIPMENT

.

- 3 ANTENNAS PER MASTER CARTON
- 5 CARTONS PER LAYER
- 9 LAYERS PER PALLET
- TOTAL ANTENNAS PER PALLET = 135 PCS

Master Carton



FP40 ULTRA 4X4 MIMO: APPLICATIONS

The examples below are intended to demonstrate just some of the scenarios and applications where **FP40 ultra** antennas may be used. There are many more possible scenarios and applications. If you are in any doubt about whether this is the correct antenna for your use, please contact us.



Public Transportation

Onboard connectivity is not only common but expected nowadays. In fact after arriving on time, a passenger's second concern is likely to be whether they can stream their favorite music and shows on the move. Other than **onboard Wi-Fi**, applications for public transportation can also include: **ticketing** (digital payments or apps); **navigation systems**; **security cameras**; **dispatch control**; **vehicle diagnostics** etc.



Emergency Services & Public Safety

Emergency services and public safety agencies around the world have an ever increasing need for high bandwidth data connectivity with applications such as: dashcam footage; live video streaming; ANPR; facial recognition; finger print analysis etc..



Utility & Repair Vehicles

Utility and repair vehicles often utilize a wide variety of connectivity in order to operate effectively including devices communicating with the vehicle through Wi-Fi, cloud uploads via 5G and location through GNSS. These requirements can be seen in the: **diagnostic equipment**; **augmented reality** (AR); live video streaming; software updates; and positioning/location services used on a daily basis.

te.com

TE Connectivity, TE Connectivity (logo) and TE are trademarks. All other logos, products and/or company names referred to herein might be trademarks of their respective owners.

The information given herein, including drawings, illustrations and schematics which are intended for illustration purposes only, is believed to be reliable. However, TE Connectivity makes no warranties as to its accuracy or completeness and disclaims any liability in connection with its use. TE Connectivity's obligations shall only be as set forth in TE Connectivity's Standard Terms and Conditions of Sale for this product and in no case will TE Connectivity be liable for any incidental, indirect or consequential damages arising out of the sale, resale, use or misuse of the product. Users of TE Connectivity products should make their own evaluation to determine the suitability of each such product for the specific application.

©2023 TE Connectivity. All Rights Reserved.

03/23 Original

TECHNICAL SUPPORT CENTER

USA: +1 (800) 522-6752 Canada: +1 (905) 475-6222 Mexico: +52 (0) 55-1106-0800 Latin/S. America: +54 (0) 11-4733-2200 Germany: +49 (0) 6251-133-1999 UK: +44 (0) 800-267666 France: +33 (0) 1-3420-8686 Netherlands: +31 (0) 73-6246-999 China: +86 (0) 400-820-6015

